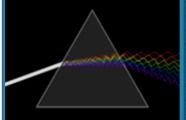


James Clerk Maxwell (1831-1879)



Can Just Anyone Understand Maxwell's Equations, or – Who's Afraid of Maxwell's Equations?



Elya B. Joffe President – IEEE EMC Society



Celebrating 125 Years of Engineering the Future

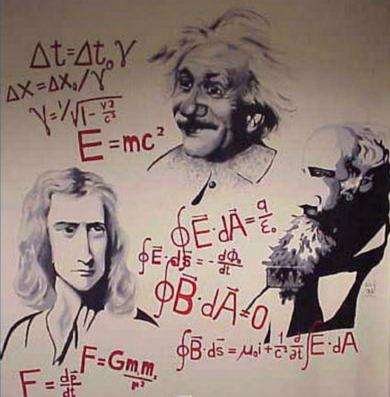
Who's Afraid of Maxwell's Equations?

"From a long view of the history of mankind - seen from, say, ten thousand years from now - there can be little doubt that the most significant event of the 19th century will be judged as Maxwell's discovery of the laws of electrodynamics"

(Richard P. Feynman)

The special theory of relativity owes its origins to Maxwell's equations of the electromagnetic field

(Albert Einstein)



"Maxwell can be justifiably placed with Einstein and Newton in a triad of the greatest physicists known to history"

(Ivan Tolstoy, Biographer)

Presentation Outline

1. In the Beginning...

2. "May the Force be with You..."

3. All this Business about 'them' fields?

4. Basic Vector Calculus

5. Electrostatics and Magnetostatics

6. Kirchhoff's Laws

7. Electrodynamics

8. Application of Maxwell's Equations to Real Life EMC Problems


In the beginning...

- In the beginning, God created the Heaven and the Earth ...
- ... and God Said: $\nabla \cdot \vec{D} = \rho$

 $\nabla \cdot \vec{B} = 0$

 $\nabla \times \vec{E} = -\frac{\partial \vec{B}}{\partial t}$

 $\nabla \times \vec{H} = \vec{J} + \frac{\partial \vec{D}}{\partial t}$



• And there was light!

Introduction

- Electromagnetics can be scary
 - Universities LOVE messy math
- EM is not difficult, unless you want to do the messy math
 - EM is complex but not complicated
- Objectives:
 - Intuitive understanding
 - Understand the basic fundamentals
 - Understand how to read the math
 - See "real life" applications



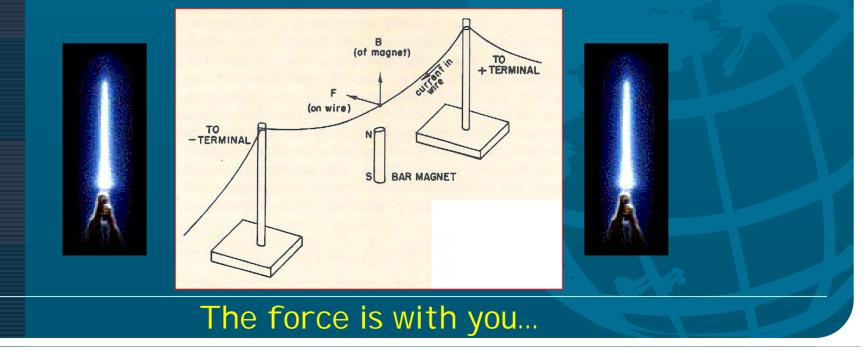
- I magine, just imagine...
 - A force like gravitation, but ^a 10³⁶ stronger
 - Two kinds of matter: "positive" and "negative"
 - Like kinds repel and unlike kinds attract...
- There is such a force: Electrical force
 - For static charges (Coulomb's Law)
 - With a little imbalance between electrons and protons body of a person – "the force" could lift the Earth
- When charges are in motion, another force occurs: Magnetic force
- Lorenz's Law: $\vec{F} = q\left(\vec{E} + \vec{v} \times \vec{B}\right)$
- Superposition of fields:

$$\vec{E} = \vec{E}_1 + \vec{E}_2 + ... + \vec{E}_n$$



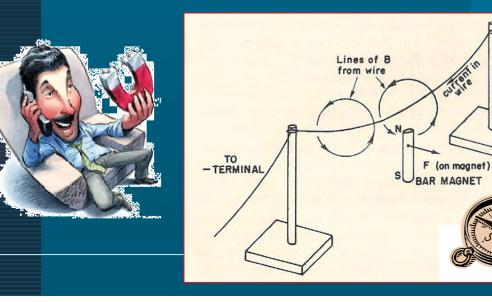


- When current flows through a wire and a magnet is moved near the current-carrying wire, the wire will move due to force exerted by the magnet $\vec{F}_M = q \left(\vec{v} \times \vec{B} \right)$
 - Current = movement of charges
 - Magnetic fields interact with moving charges



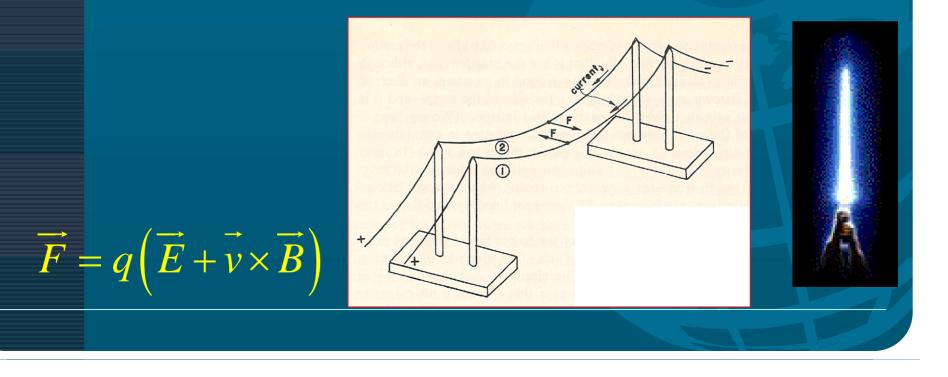
- Current in the wires exerts force on the magnet
 - The magnetic force produced by the wire acts on the static magnet (same as the field produced by a magnet)
 - Why does it not move?
 - Make is light enough and it will
 - Try a needle of a compass (you may check this at home...)

+ TERMINAL





- Two wires carrying current exert forces on each other
 - Each produces a magnetic field
 - Each carries current on which the magnetic fields act



What's All this Business about 'them' fields?

- Fields: Abstract concepts, a figment of imagination...
 - A quantity which depends on position in space
 - e.g., temperature distribution, air pressure in space
 - E and H fields are really tools to determine the force on charged particles,
 - Any charges: E-fields
 - Moving charges: H-fields
 - Represent the force exerted on a charge assuming it does not disturb (perturb) the position or motion of nearby charges
- In general, fields vary and are defined in space and time:



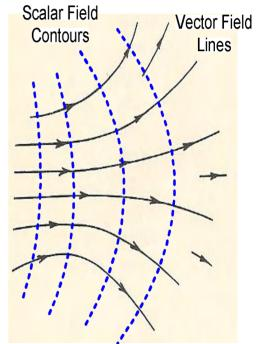


Scalar and Vector Fields

- Fields can be scalar of vector fields
 - Scalar fields are characterized at each point by one number, a scalar and may be time-dependent
 - e.g., T(x,y,z,t)
 - Represented as contours

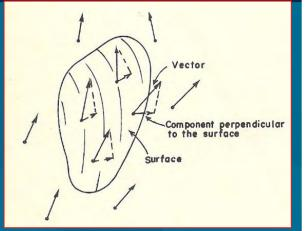
Vector fields have, in addition to value, a direction of flow and varies from point to point

- e.g., flow of heat, velocity of a particle
- Represented by lines which are tangent to the direction of the field vector at each point
- The density of the lines is proportional to the magnitude of the field



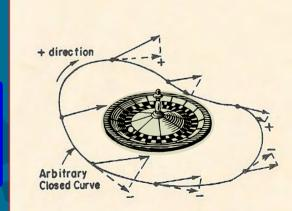
Scalar and Vector Fields

- **Flux**: A quality of "inflow" or "outflow" from a volume
 - e.g., flow of water from a lake into a river
 - Flux = the net amount of (something) going through a closed surface per unit time, or:



- Flux = Average component normal to surface ^a surface area

- Circulation: The amount of rotational move, or "swirl" around some loop
 - e.g., flow of water in a whirlpool
 - No physical curve need to exist, any imaginary closed curve will suffice



- Circulation = Average component tangent to curve ^a distance around curve
- All electromagnetism laws are based on flux & circulation

Basic Vector Calculus The Del (▽) Operator

 In the 3D Cartesian coordinate system with coordinates (x, y, z), del (∇) is defined in terms of partial derivative operators as:

$$\nabla = \hat{i}\frac{\partial}{\partial x} + \hat{j}\frac{\partial}{\partial y} + \hat{k}\frac{\partial}{\partial z}$$

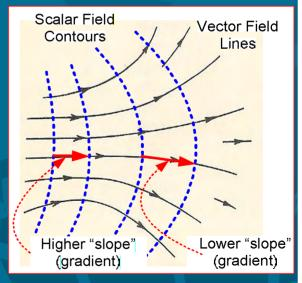
- {i, j, k} is the standard basis in the coordinate system
- A shorthand form for "lazy mathematicians" to simplify many long mathematical expressions
- Useful in electromagnetics for the gradient, divergence, curl and directional derivative
- Definition may be extended to an n-dimensional Euclidean space

Basic Vector Calculus The **Gradient of f (Grad f)**

• Grad f: The vector derivative of a scalar field f:

Grad
$$f(x, y, z) = \nabla f(x, y, z) = \hat{i} \frac{\partial f}{\partial x} + \hat{j} \frac{\partial f}{\partial y} + \hat{k} \frac{\partial f}{\partial z}$$

- Always points in the direction of greatest increase of f
- Has a magnitude equal to the maximum rate of increase at the point
 - If a hill is defined as a height function over a plane h(x,y), the 2d projection of the gradient at a given location will be a vector in the xy-plane pointing along the steepest direction with a magnitude equal to the value of this steepest slope

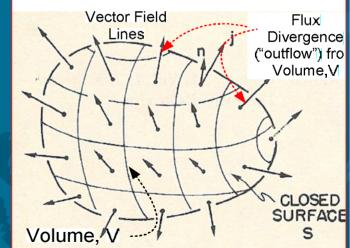


Basic Vector Calculus The Divergence of f (Div f)

 Div f: The scalar quantity obtained from a derivative of a vector field f:

$$Div \ \vec{f}(x, y, z) = \nabla \cdot \vec{f}(x, y, z) = \frac{\partial f_x}{\partial x} + \frac{\partial f_y}{\partial y} + \frac{\partial f_z}{\partial z}$$

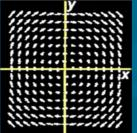
- Roughly a measure of the extent a vector field behaves like a source or a sink at a given point
- More accurately a measure of the field's tendency to converge ("inflow") on or repel ("outflow") from a given volume
- If the divergence is nonzero at some point, then there must be a source or sink at that position



Basic Vector Calculus The Curl of f (Curl f)

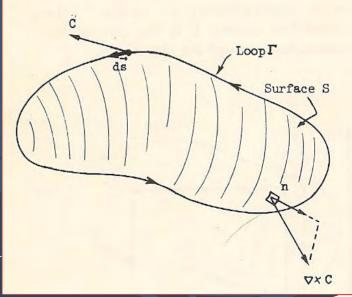
• Curl f: The vector function obtained from a derivative of a vector field f: ______







- Specifically: $\left(\nabla \times \vec{f}(x, y, z)\right) = \hat{i} \left(\frac{\partial f_y}{\partial x} - \frac{\partial f_x}{\partial y}\right) + \hat{j} \left(\frac{\partial f_x}{\partial z} - \frac{\partial f_z}{\partial x}\right) + \hat{k} \left(\frac{\partial f_y}{\partial x} - \frac{\partial f_x}{\partial y}\right)$
 - Roughly a measure of a net circulation (or rotation) density of a vector field at any point about a contour, C
 - The magnitude of the curl tells us how much rotation there is
 - The direction tells us, by the righthand rule about which axis the field rotates



Vector Integration

- Simply the sum of parts (when the parts are very small)
 - Line Integral:
 - Surface Integral:
 - Volume Integral:

sum along small line segments sum across small surface patches sum through small volume cubes

Line Integral

 Finding the sum of projection of the function *f* along a curve, C

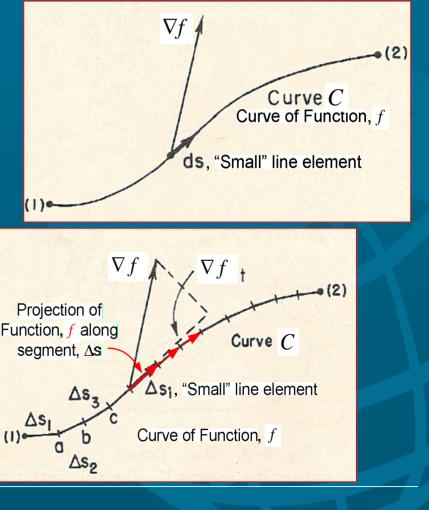
$$\Delta f_x = \frac{\partial f}{\partial x} \cdot \Delta x = \frac{\partial f_x}{\partial x} \Delta x$$

In general:

.

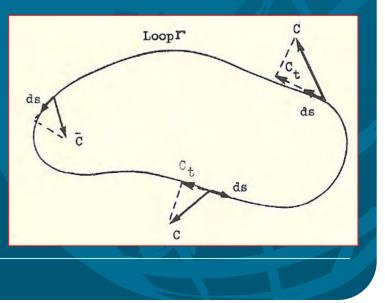
$$f(2) - f(1) = \int_{(1)}^{(2)} (\nabla f \cdot ds)$$

 Note that the actual path from (1) to (2) is irrelevant



Line Integral around a Closed Contour

- Closed line integrals find the sum of projection of the function f along the circumference of the curve, C
 - f along contour $C = \oint f \cdot ds$
- This value is not-necessarily zero



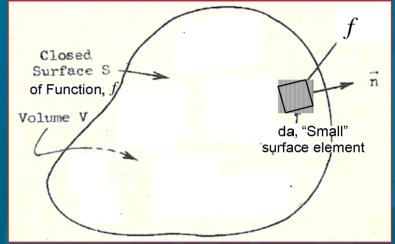
Surface Integral

 Finding the sum of flux of the vector function flowing outward through and normal to surface, S

$$\Delta f_n = \frac{\partial f}{\partial a} \cdot \Delta a = \frac{\partial f_n}{\partial a} \Delta a$$

• In general:

$$\Delta f_n = (f \bullet n) \Delta a$$



 Note that n is the vector normal to the surface and the direction of the surface vector a

Total outflow of f through $S = \int f \cdot da$

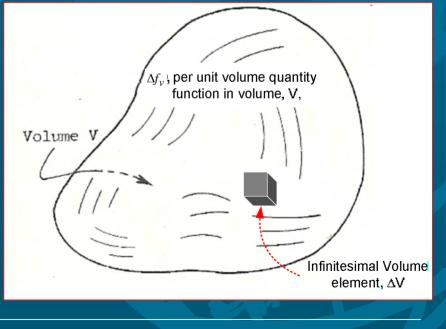
Note: Outflow=Flux

Volume Integral

 Finding a total quantity within a volume, V, given its distribution within the volume

$$\Delta f_{v} = \frac{\partial f}{\partial v} \Delta V$$

 Note in practice this is typically a scalar value



Divergence (Gauss) theorem

 Volume integral of the divergence of a vector equals total outward flux of vector through the surface that bounds the volume

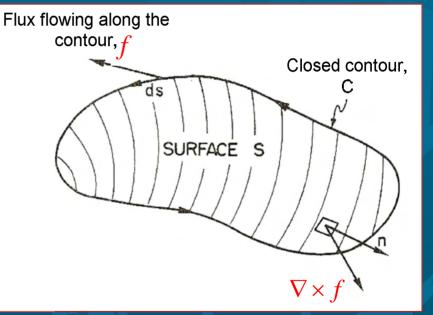
$$\int_{V} (\nabla \cdot \vec{f}) dV = \oint_{S} \vec{f} \cdot da$$

- The divergence theorem is thus a conservation law stating that the volume total of all sinks and sources, the volume integral of the divergence, is equal to the net flow across the volume's boundary
 - Implying that for flux to occur from a volume there must be sources enclosed within the surface enclosing that volume
 - The flux from the volume diminishes whatever was within that volume, if its conservation must occur

Stokes' theorem

 Surface integral of the curl of a vector field over an open surface is equal to the closed line integral of the vector along the contour bounding the surface

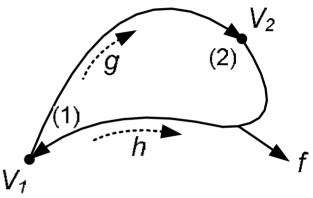
$$\int_{S} \left(\nabla \times \vec{f} \right) \cdot \mathrm{d} \, a = \oint_{C} \vec{f} \cdot \mathrm{d} \, s$$



 Implying that certain sources create circulating flux in a plane perpendicular to the flow of the flux


Curl-Free Fields

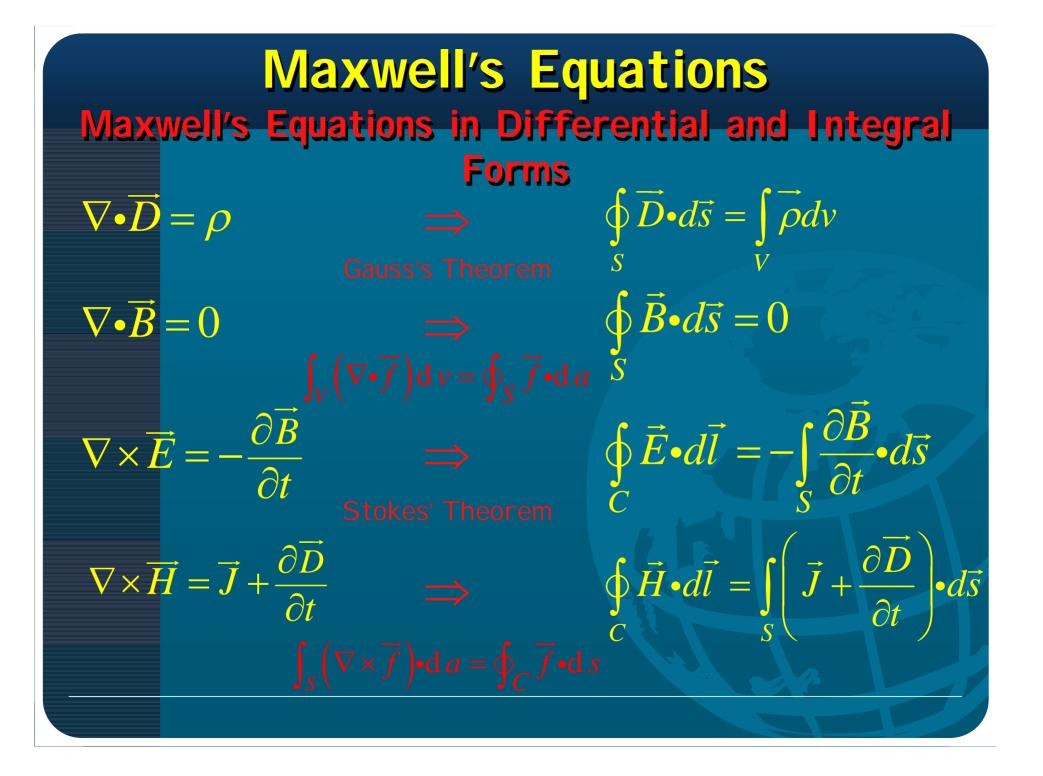
- If everywhere in space $\nabla \times f \equiv 0$ it follows from Stokes' theorem that the circulation must also be zero $\int_{S} (\nabla \times \vec{f}) \cdot d\vec{a} = \oint_{C} \vec{f} \cdot d\vec{s} \equiv 0$
- Therefore, regardless of the path: $\int_{(1)}^{(2)} \vec{f} \cdot d\vec{s} = -\int_{(2)}^{(1)} \vec{f} \cdot d\vec{s}$



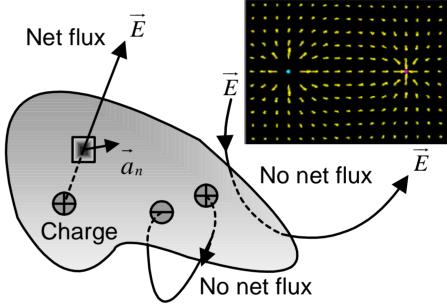
- Therefore, the integral depends on position only
- The concept of potential is born!
 - The field, f, must be a gradient of this potential,
 - $f = \nabla V(x, y, z);$ V=scala
 - Thus... $\nabla \times (\nabla V) \equiv 0$

Maxwell's Field Equations





- Flux of E through a closed surface = net charge inside the volume
 - $\nabla \cdot \vec{E} = \frac{\rho}{\varepsilon}$ $\nabla \cdot \vec{D} = \rho; \ \vec{D} = \varepsilon \vec{E}$



- If there are **no charges inside** the volume, no net charge can emerge out of it
- Adjacent charges will create flux, which enters and leaves the volume, producing zero net flux

- Circulation of E around a closed curve = net change of B through the surface $\nabla \times \vec{E} = -$
 - Faraday's Law
 - If there are no magnetic fields, or only static magnetic fields are present, the circulation is zero
 Only magnetic fields flowing through the surface

will produce circulation Magnetic field

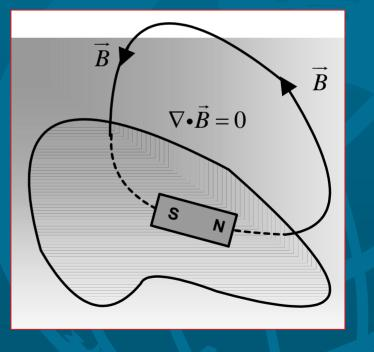
"Going to the south and circling to the north the wind goes round and round; and the wind returns on its circuit"

(Ecclesiastes 1:6)

Magnetic field through surface \vec{B} \vec{A} Magnetic field outside surface \vec{B} \vec{B} \vec{B}

- Flux of B through a closed surface = 0
 - $\nabla \cdot \vec{B} = 0$

There are no magnetic charges



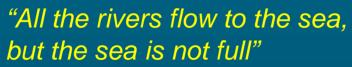
 Circulation of B around a closed curve = net change of E or flux of current through surface

Ampere's Law $\nabla \times \vec{H} = \vec{J} + \frac{\partial \vec{D}}{\partial t}; \vec{B} = \mu \vec{H}$

С

through Surface

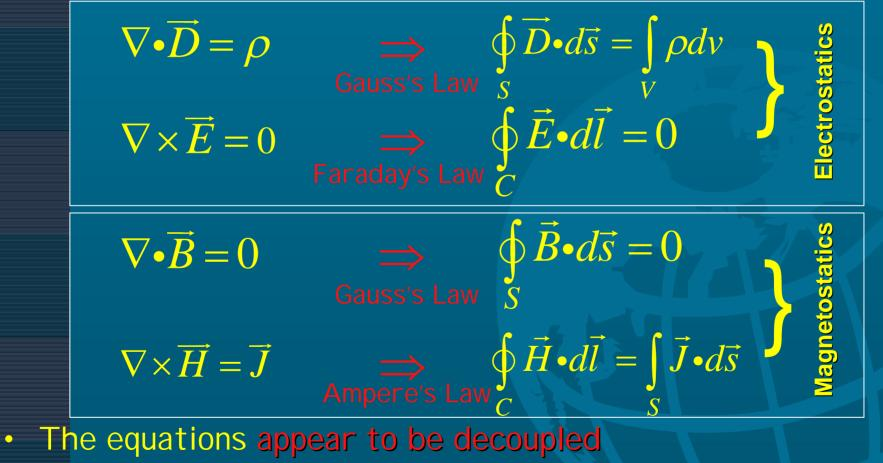
Only net current or <u>change</u> of E-field through surface produces No Current J through Surface circulation of B No change of E





Electrostatics and Magnetostatics

 In electrostatics and magnetostatics, fields are invariant



E-field and H-field seem independent of each other

Electrostatics Electrical Scalar Potential • If $\nabla \times \vec{E} = 0$ we can define $\vec{E} = -\nabla V$

- The (scalar) electrostatic potential

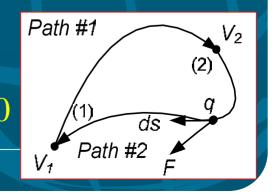
W/

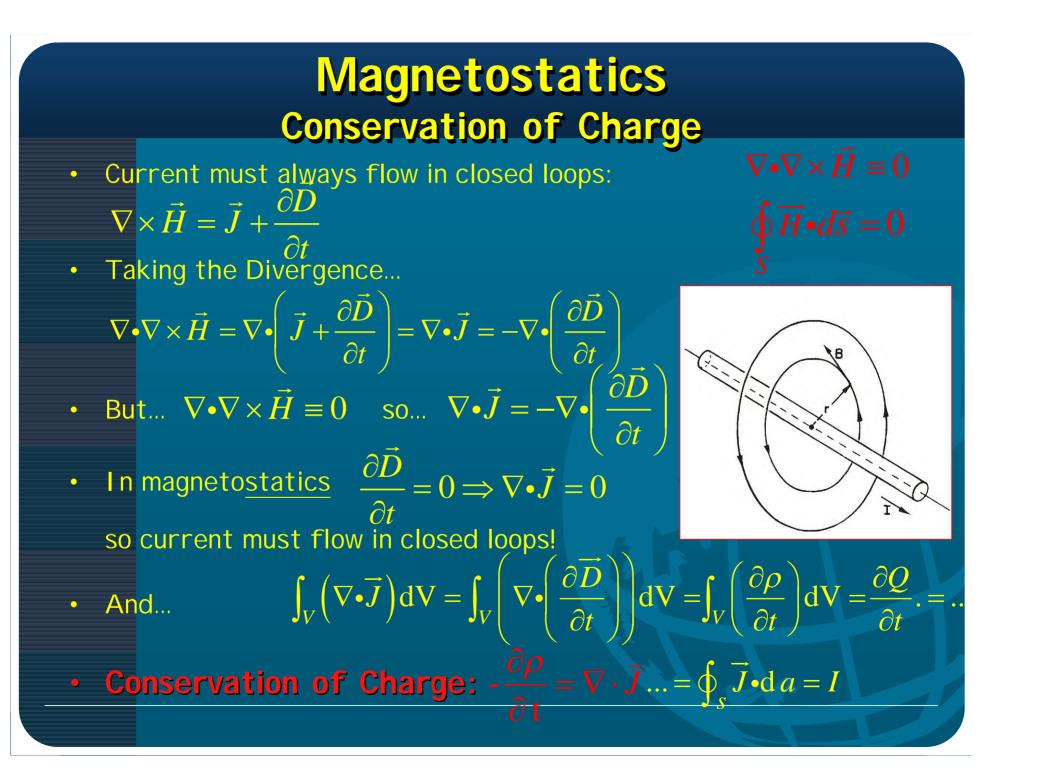
- The E-field can be computed everywhere from the potential
- The physical significance: The potential energy which a unit charge would have if brought to a specified point (2) in space from some reference point (1):

ork:
$$W = -\int_{(1)}^{(2)} \vec{F} \cdot d\vec{s} = -q \left(\int_{(1)}^{(2)} \vec{E} \cdot d\vec{s} \right) = -q \left(\int_{(1)}^{(2)} \nabla V \cdot d\vec{s} \right) \Rightarrow$$

$$\frac{w}{q} = -\left[V(2) - V(1)\right]$$

independent of path taken, thus $\oint \vec{E} \cdot d\vec{s} \equiv 0$





Kirchhoff's Laws

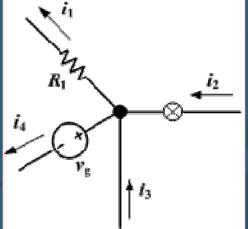
- Kirchhoff's Equations are approximations
 - No time-varying fields $(\partial D/\partial t=0, \partial B/\partial t=0)$
 - Electrically small circuits
 - \Rightarrow Quasi-static approximations apply

Conservation of Difficulty: If it is difficult in Maxwell's Equations, it will probably be difficult as an Kirchhoff's-equivalent circuit, but perhaps more intuition will be gained "Things should be made as simple as possible, but not any simpler " (Albert Einstein)

Kirchhoff's Current Law (KCL)

- An approximation from Ampere's Law
- When no time-varying electric fields are present (electrostatics)

$$\frac{\partial \vec{D}}{\partial t} = 0 \Longrightarrow \oint_{C} \vec{H} \cdot d\vec{l} = \int_{S} \vec{J} \cdot d\vec{s} = \sum_{i} I_{i}$$

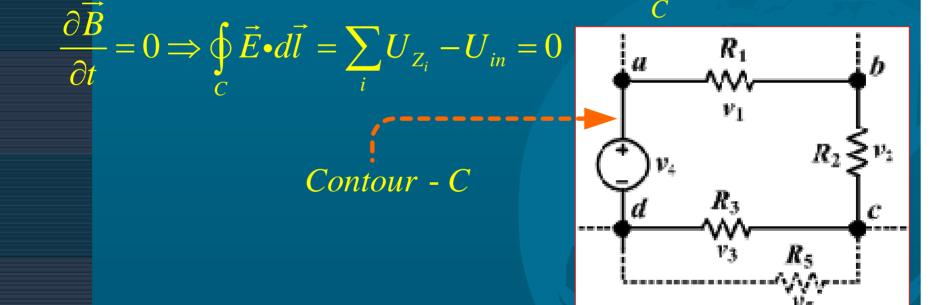


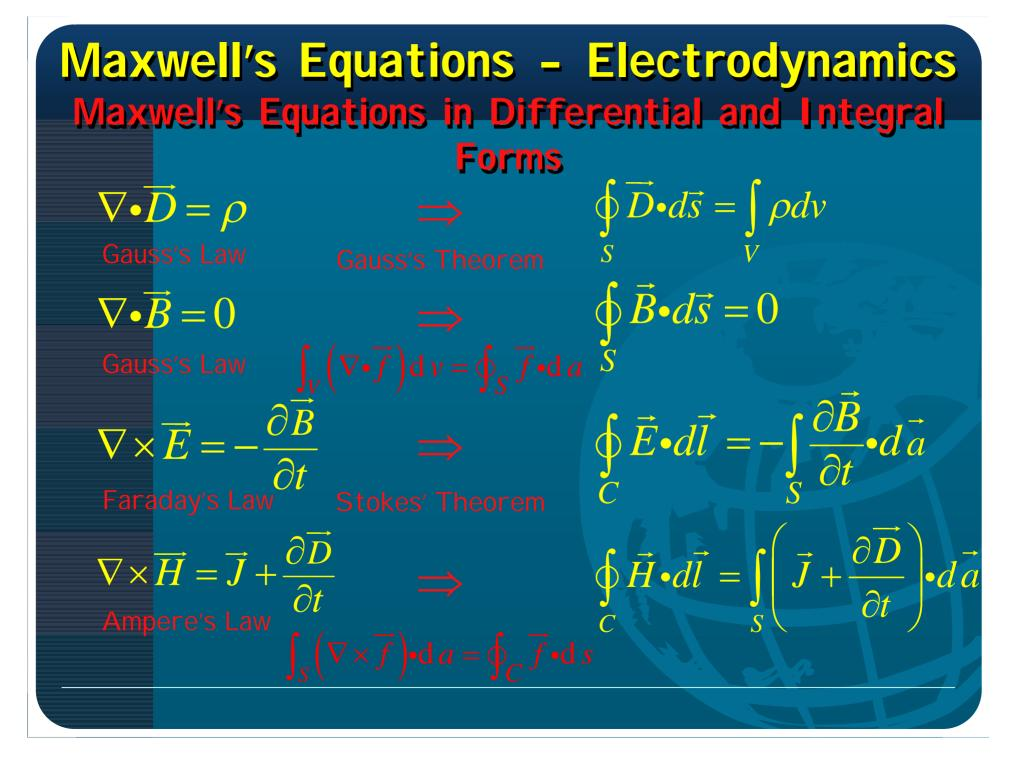
Contour $C \rightarrow 0$

$$\oint_{C} \vec{H} \cdot d\vec{l} = \sum_{i=1}^{3} I_i = 0$$

Kirchhoff's Voltage Law (KVL)

• When **no time-varying magnetic fields** are present (magnetostatics) $\oint \vec{E} \cdot d\vec{l} = 0$





Maxwell's Equations – Electrodynamics Something is Wrong Here... The Missing Link

- In the time-varying case, Maxwell initially considered the following 4 postulates:
 - $\nabla \times \vec{E} = -\frac{\partial \vec{B}}{\partial t} \qquad (1) \qquad \nabla \times \vec{H} = \vec{J} \qquad (2)$ $\nabla \cdot \vec{D} = \rho \qquad (3) \qquad \nabla \cdot \vec{B} = 0 \qquad (4)$
- Or in integral form:

$$\oint_{c} \vec{E} \cdot d\vec{l} = -\oint_{S} \frac{d\vec{B}}{dt} \cdot d\vec{a} \quad (1)$$

 $\oint_{S} \vec{D} \cdot d\vec{a} = Q \tag{3}$

 $\oint_{S} \vec{H} \cdot d\vec{l} = I \qquad (2)$ $\oint_{S} \vec{B} \cdot d\vec{a} = 0 \qquad (4)$

- But some things seemed wrong:
 - What if the circuit contained a capacitor...?
 - How could electromagnetic radiation occur?

Maxwell's Equations – Electrodynamics Something is Wrong Here... The Problem

- Taking Divergence of (2) $\nabla \cdot (\nabla \times \vec{H}) = \nabla \cdot \vec{J}$
- But from the null identity ...
- But from the null identity ... $\nabla \cdot (\nabla \times \hat{H}) = \nabla \cdot \hat{J} = 0$ This appears to be inconsistent with the principle of conservation of charge and the Equation of Continuity: $\nabla \cdot \mathbf{J} = \partial \rho$
- Therefore, this equation had to be modified...

•
$$\nabla \cdot (\nabla \times \vec{H}) - \frac{\partial \rho}{\partial t} = \nabla \cdot \vec{J}$$
 or $\nabla \cdot (\nabla \times \vec{H}) = \nabla \cdot \vec{J} + \frac{\partial \nabla \cdot \vec{D}}{\partial t} = \nabla \cdot \left(\vec{J} + \frac{\partial \nabla}{\partial t}\right)$

(from Gauss Law

 $\nabla \times \vec{H} = \vec{J}$

Hence J.C. Maxwell proposed to change (2) to: 0

Maxwell's Equations – Electrodynamics

Something is Wrong Here... Displacement Current..

- Maxwell called the term $\frac{\partial \bar{D}}{\partial t}$ displacement current density
 - showing that a time-varying E field (D= ϵ E) can give rise to a H field, even in the absence of current



Convection current density due to the motion of freecharges Conduction current density in conductor (Ohm's law)

Displacement often accounts for Common Mode Currents

Maxwell's Equations – Electrodynamics Something was Wrong... The Link Fixed In the time-varying case, Maxwell initially considered the following 4 postulates: $\nabla \times \vec{E} = -\frac{\partial \vec{B}}{\partial t}$ $\nabla \times \vec{H} = \vec{J} + \frac{\partial D}{\partial t}$ (1) (2) $\nabla \cdot \vec{D} = \rho$ • Or in integral form: $\nabla \cdot \vec{B} = 0$ (3) (4) $\oint_{c} \vec{E} \cdot d\vec{l} = -\oint_{S} \frac{d\vec{B}}{dt} \cdot d\vec{a} \quad (1) \qquad \oint_{C} \vec{H} \cdot d\vec{l} = \int_{A} \left(\vec{J} + \frac{\partial \vec{D}}{\partial t} \right) \cdot d\vec{a} \quad (2)$ $\oint_{c} \vec{D} \cdot d\vec{a} = Q$ $(3) \qquad \oint_{S} \vec{B} \cdot d\vec{a} = 0$ (4)Displacement concept added: $\partial \vec{D} / \partial t$ The only "real" contribution of J. C. Maxwell Supports EM radiation: • • Time varying E-field/Displacement produces time varying H/B-Fields Time varying H/B-Fields produce time varying E-field/Displacement How does lightning current flow?

Maxwell's Equations – Electrodynamics **Radiation:** Source-free Wave Equations Assume a wave is traveling in a simple non-conducting source-free (σ =0) medium $\overline{J} = 0, \rho = 0$ $\nabla \times \vec{E} = -\mu \frac{\partial \vec{H}}{\partial t} \qquad \nabla \times \vec{H} = \varepsilon \frac{\partial \vec{E}}{\partial t}$ $\nabla \cdot \vec{E} = 0 \qquad \nabla \cdot \vec{H} = 0$ We therefore have: • Differentiating: $\nabla \times \nabla \times \vec{E} = -\mu \frac{\partial}{\partial t} \left(\nabla \times \vec{H} \right) = -\mu \frac{\partial}{\partial t} \left(\varepsilon \frac{\partial \vec{E}}{\partial t} \right) = -\mu \varepsilon \frac{\partial^2 \vec{E}}{\partial t^2}$ The equations are coupled! Re-writing - $\nabla \times \nabla \times \vec{E} + \mu \varepsilon \frac{\partial^2 \vec{E}}{\partial t^2} = 0$ • but for a source free environment:- $\nabla \times \nabla \times \vec{E} = \nabla \left(\nabla \cdot \vec{E} \right) - \nabla^2 E = \nabla \left(0 \right) - \nabla^2 \vec{E} = -\nabla^2 \vec{E}$

Maxwell's Equations – Electrodynamics Radiation: Source-free Wave Equations

- This results in a simple equation: $\nabla \times \nabla \times \vec{E} = \nabla \left(\nabla \cdot \vec{E} \right) - \nabla^2 E = -\nabla^2 \vec{E} \quad \& \quad \nabla \times \nabla \times \vec{E} + \mu \varepsilon \frac{\partial^2 \vec{E}}{\partial t^2} = 0$ • EM Wave Velocity (speed of light):
- So, we obtain:

- Electric Field Wave Equation: $\nabla^2 \vec{E} - \frac{1}{v^2} \frac{\partial^2 \vec{E}}{\partial t^2} = 0$ Homogeneo us vector - Magnetic Field Wave Equation: $\nabla^2 \vec{H} - \frac{1}{v^2} \frac{\partial^2 \vec{H}}{\partial t^2} = 0$ wave equations

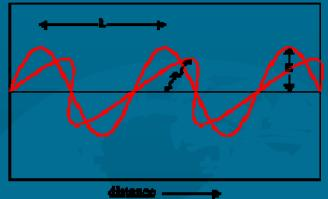
• Radiation results from coupling of Maxwell's Equations: Ampere's Law See?! - It is not that complicated! Faraday's Law

Maxwell's Equations – Electrodynamics Radiation: Source-free Wave Equations

 Electromagnetic waves can be imagined as a self-propagating transverse oscillating wave of electric and magnetic fields

$$\nabla \times \vec{E} = -\mu \frac{\partial H}{\partial t}$$

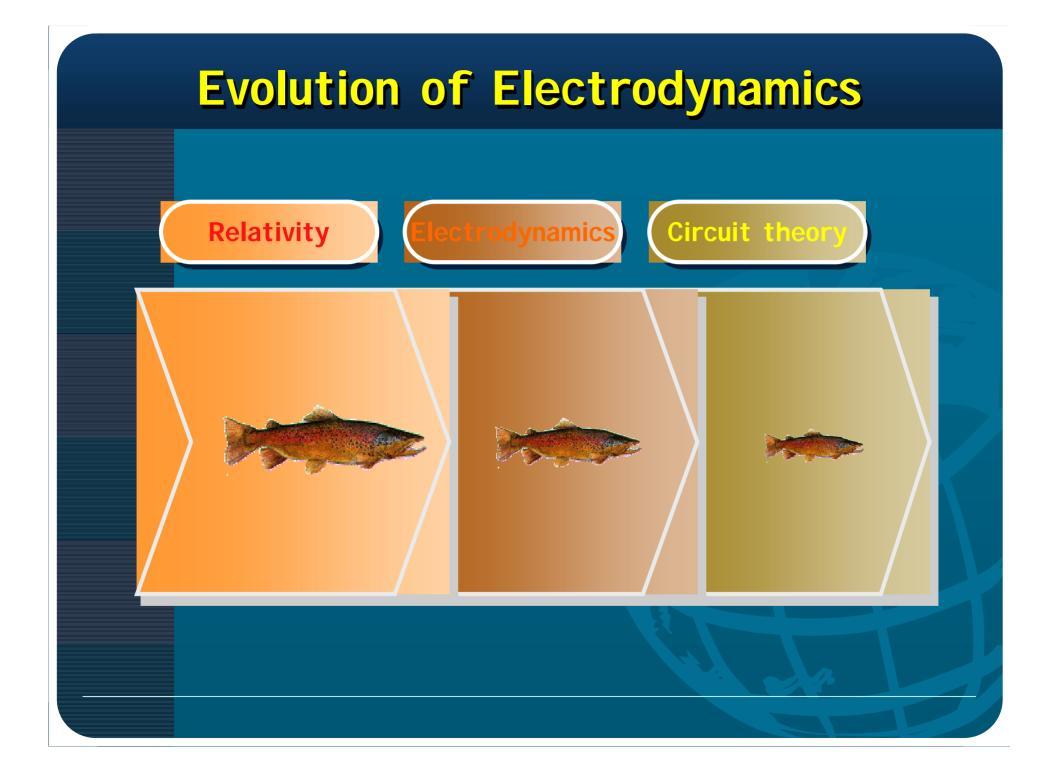
$$\nabla \times \vec{H} = \varepsilon \frac{\partial \vec{E}}{\partial t}$$



- This diagram shows a plane linearly polarized wave propagating from left to right
- The electric field is in a vertical plane, the magnetic field in a horizontal plane.



- An oscillating E-field produces an oscillating H-field, in turn generating an oscillating E-field,
 - etc...
 - forming an EM wave



Application of Maxwell's Equations to Real Life EMC Problems

Good Ol' Max's Equations

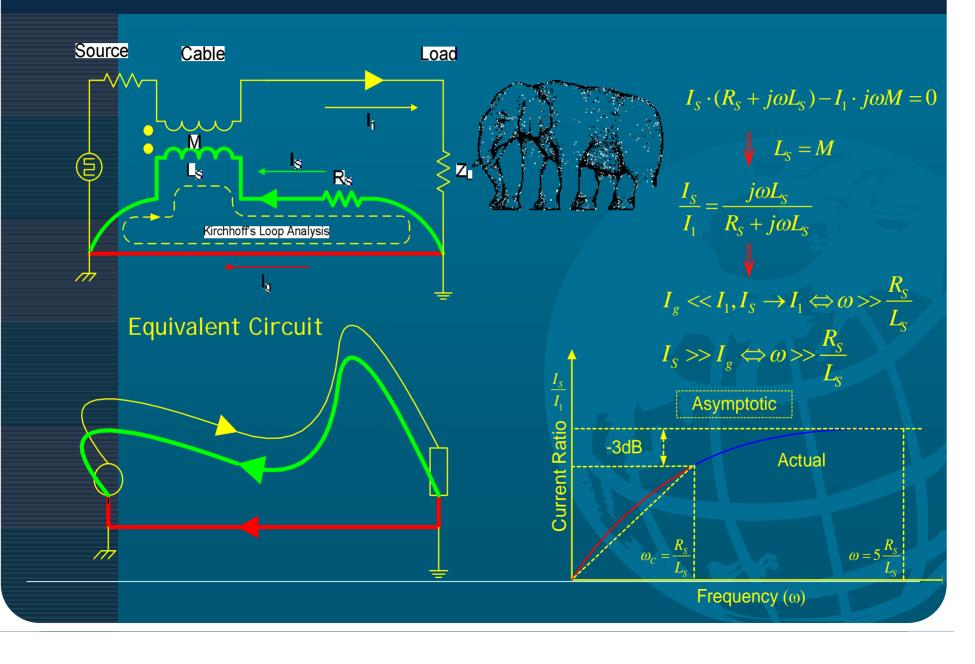


Visualize Return Currents...

- Currents always return...
 - To ground??
 - To battery negative??



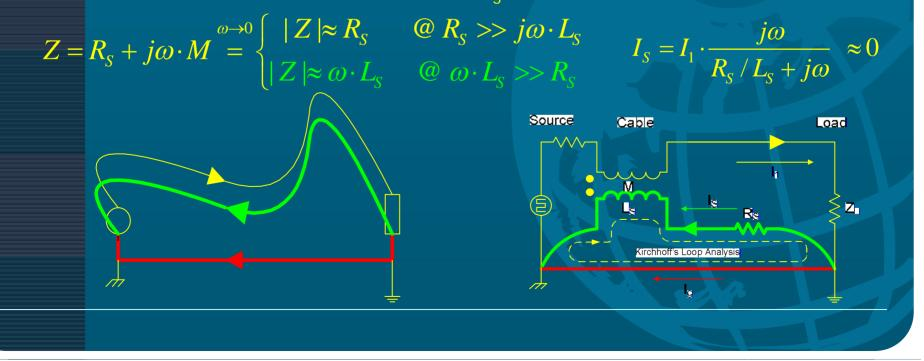
- Where are they?
 - They are all here... flowing back to their source!!

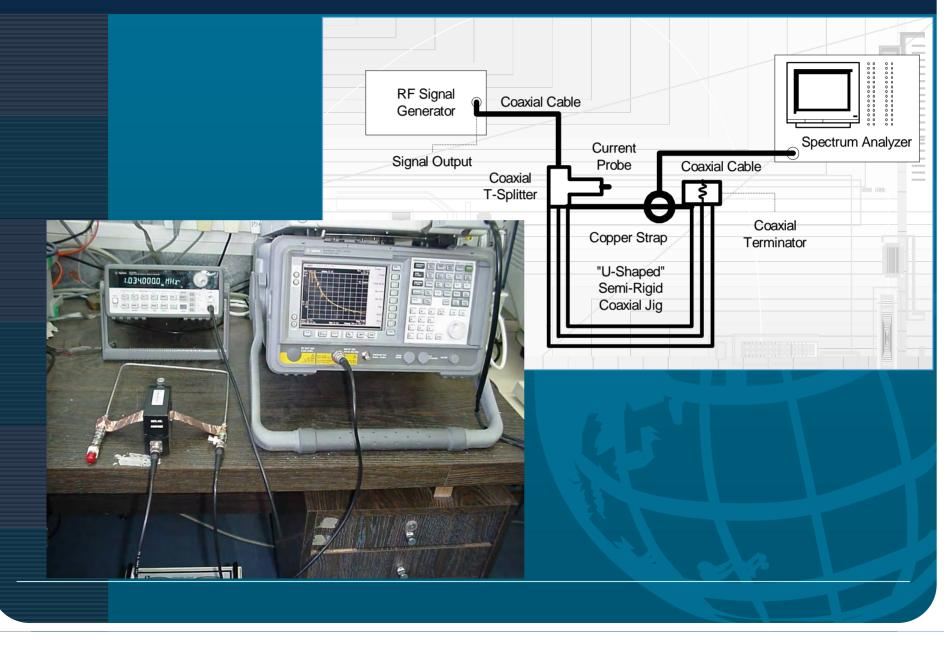


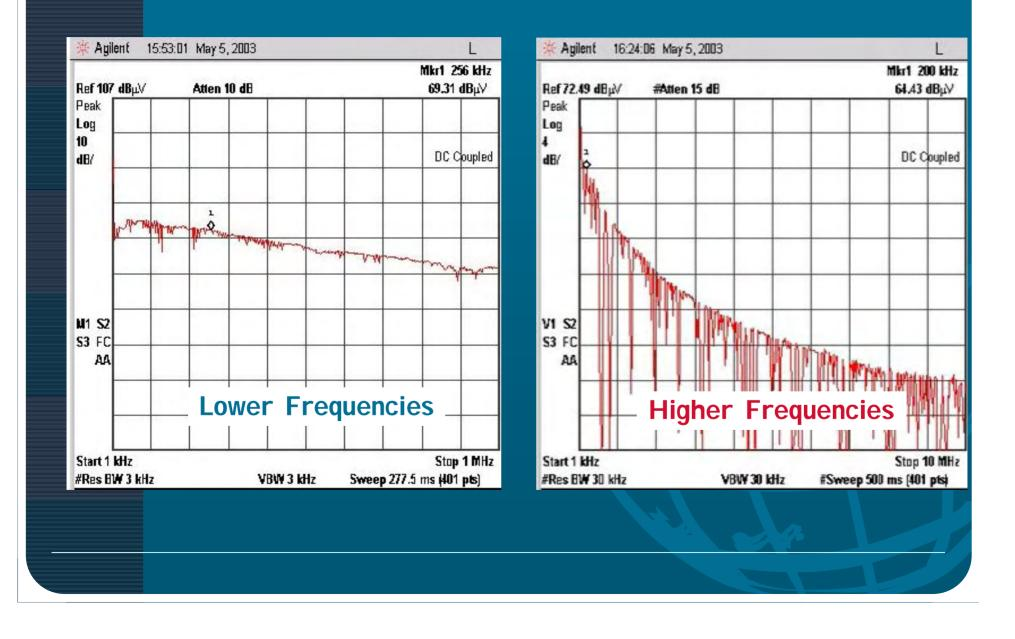
 At LOWER FREQUENCIES, the current follows the path of LEAST RESISTANCE, via ground (I_a)

$$Z = R_{S} + j\omega \cdot M \stackrel{\omega \to 0}{=} \begin{cases} |Z| \approx R_{S} & @R_{S} >> j\omega \cdot L_{S} \\ |Z| \approx \omega \cdot L_{S} & @\omega \cdot L_{S} >> R_{S} \end{cases} \qquad I_{S} = I_{1} \cdot \frac{j\omega}{R_{S} / L_{S} + j\omega} \approx 0$$

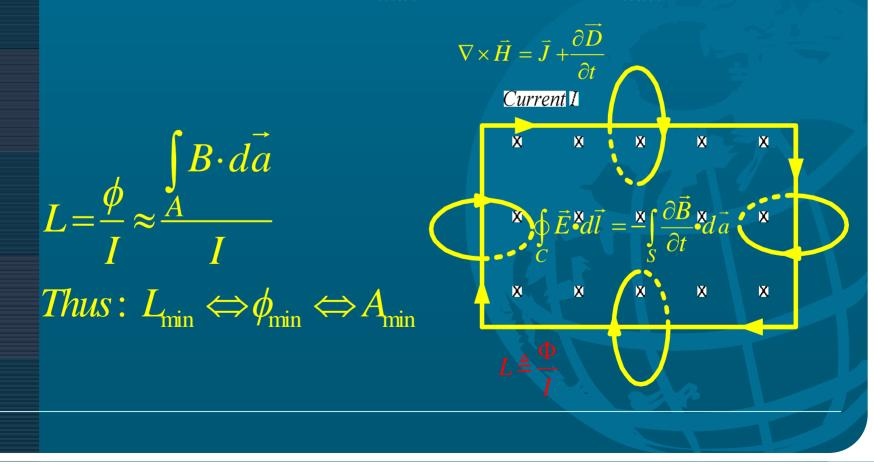
 At HIGHER FREQUENCIES, the current follows the path of LEAST INDUCTANCE, via ground (Ι_α)



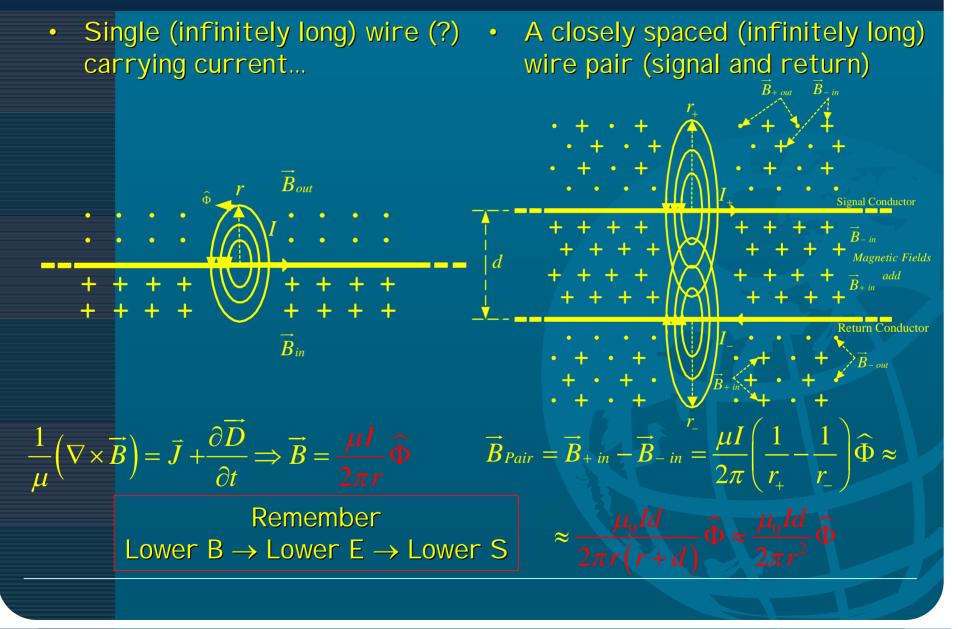




- Definition of Total Loop Inductance
- For I, B=constants, *P* min implies... A min



Balanced Wire Pairs




Twisted Wire Pairs

- Regular balanced wire pair (loop)
 - Some magnetic flux cancellation
 - Still large loop area



- Some magnetic flux cancellation
- Still large loop area

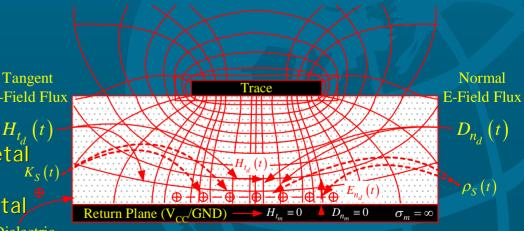


Loop

Area, A

Return Current Flow on PCBs

- Current flows in Trace & returning through plane
 - In reality, wave propagating in T-E-M mode between trace to return plane
 - E-Field (Faraday's Law)
 - H-Field (Ampere's Law)
 - Return plane is V_{cc} or GND
 - DC potential irrelevant
 - Boundary conditions prevail and dictate current distribution
 - E-Field (Gauss's Law)
 - H-Field (Ampere's Law)
 - Any gaps in return plane produce discontinuities
 - Return current remains H-Field Flux on surface $H_{t_1}(t)$ -
 - E-field cannot exist in metal (Gauss's Law)
 - Some current flows in metal
 (Ohms Law in Materials) Dielectric
 - Skin Effect in metal ^{Substrate} (Ampere's and Faraday's Law)

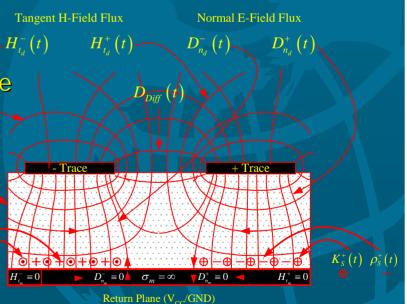


Return Current Flow on PCBs

 In a differential pair of traces most return RF current flows in plane and NOT in return conductor

 $\rho_{\rm s}^{-}(t) K_{\rm s}^{-}(t)$

- Same boundary conditions occur
 - Between each trace to return plane
 - Some inter-trace coupling (weaker)
- Same rules for trace routing should apply
- Crossing gaps will produce emissions
 (Faraday's Law & Ampere's Law)
- Differential characteristic impedance primarily dominated by Trace-Plane geometry
 - T-E-M propagation between Each trace to Plane Dielectric Substrate (Faraday's Law & Ampere's Law)



Summary

- The term Maxwell's equations nowadays applies to a set of four equations that were grouped together as a distinct set in 1884 by Oliver Heaviside, in conjunction with Willard Gibbs
- The importance of Maxwell's role in these equations lies in the correction he made to Amp?re's circuital law in his 1861 paper On Physical Lines of Force
 - Adding the displacement current term to Amp?re's circuital law enabling him to derive the electromagnetic wave equation in his later 1865 paper *A Dynamical Theory of the Electromagnetic Field* and demonstrate the fact that light is an electromagnetic wave
 - Later confirmed experimentally by Heinrich Hertz in 1887
- Some say that these equations were originally called the *Hertz-Heaviside equations* but that Einstein for whatever reason later referred to them as the Maxwell-Hertz equations

THE LONDON, BDINBURGH AND DUBLIN PHILOSOPHICAL MAGAZINE AND JOURNAL OF SCIENCE.

 ∂t $\nabla \times \vec{H} = \vec{J} + \frac{\partial \vec{L}}{\partial \vec{L}}$

 $\nabla \cdot \overline{D} = \rho$ $\nabla \cdot \overline{B} = 0$

 $\nabla \times \vec{E} = -$

(FOURTH SERIES.]

MARCH 1861.

XXV. On Physical Lines of Force. By J. C. MAXWELL, Prafestor of Natural Philosophy in King's College, London*.

PART 1.- The Theory of Mulcaular Vortices applied to Magnetic Phenomena.

TN all phenomena involving attractions or repulsions, or any forces depending on the relative position of bodies, we have a determine the *superinde* and *direction* of the force which

to determine the magnitude and direction of the force which would act on a given body, if placed in a given position.

In the case of a body acted on by the gravitation of a sphere

Summary

Maxwell's (8 !!!) Original Equations

(A) The law of total currents $\vec{J}_{Total} = \vec{J} + \frac{\partial \vec{D}}{\partial t}$ • Conductive and displacement currents $\vec{J}_{Total} = \vec{J} + \frac{\partial \vec{D}}{\partial t}$ (B) The equation of magnetic force $\mu \vec{H} = \nabla \times \vec{A}$ • Vector potential definition $\nabla \times \vec{H} = \vec{J}_{Total}$ (C) Amp?re's circuital law $\nabla \times \vec{H} = \vec{J}_{Total}$ (D) EMF from convection, induction, and static electricity $\vec{O}\vec{A} - \nabla \Phi$ • This is in effect the Lorentz force $\vec{E} = \mu v \times \vec{H} - \frac{\partial \vec{A}}{\partial t} - \nabla \Phi$ (E) The electric elasticity equation $\vec{E} = \frac{1}{\sigma} \vec{D}$ (F) Ohm's law $\vec{E} = \frac{1}{\sigma} \vec{J}$

(G) Gauss' law(H) Equation of continuity

Summary

"From a long view of the history of mankind - seen from, say, ten thousand years from now - there can be little doubt that the most significant event of the 19th century will be judged as Maxwell's discovery of the laws of electrodynamics. "The American Civil War will pale into provincial insignificance in comparison with this important scientific event of the same

decade"

(Richard P. Feynman)

Maxwell's equations The greatest equations ever

- Maxwell's equations of electromagnetism and the Euler equation top a poll to find the greatest equations of all time.
- Although Maxwell's equations are relatively simple, they daringly reorganize our perception of nature, unifying electricity and magnetism and linking geometry, topology and physics
- They are essential to understanding the surrounding world and as the first field equations, they not only showed scientists a new way of approaching physics but also took them on the first step towards a unification of the fundamental forces of nature

Epilog: Maxwell's Poetry

Thus managing cause and effect to discriminate, The student must fruitlessly try to eliminate,

That its stubborn example may possibly yet recall These overgrown rhymes to their prosody metrical.

The condition is got by resolving again, According to axes assumed in the plane. If then you reduce to the tangent and normal, You will find the equation more neat tho' less formal.

The condition thus found after these preparations,

When duly combined with the former equations, Will give you another, in which differentials (When the chain forms a circle), become in essentials

No harder than those that we easily solve

Now joyfully leaving ds to itself, a-Ttend to the values of T and of a.

In the time a T totum would take to revolve.

And painfully learn, that in order to do it, he Must find the Equation of Continuity. The reason is this, that the tough little element, Which the force of impulsion to beat to a jelly meant, Was endowed with a property incomprehensible, And was "given," in the language of Shop, "inexten-sible." It therefore with such pertinacity odd defied The force which the length of the chain should have modified, That it of the down available mode mode means.

And painfully learn, that in order to do it, he

A Problem in Dynamics

An inextensible heavy chain Lies on a smooth horizontal plane, An impulsive force is applied at A, Required the initial motion of K.

Let ds be the infinitesimal link. Of which for the present we've only to think: Let T be the tension, and T + dTThe same for the end that is nearest to B. Let a be put, by a common convention, For the angle at M 'twixt OX and the tension; Let Vt and Vn be ds's velocities, Of which Vt along and Vn across it is; Of the angle of starting worked out in the sequel.

In working the problem the first thing of course is To equate the impressed and effectual forces. K is tugged by two tensions, whose difference dT Must equal the element's mass into Vt. Vn must be due to the force perpendicular To ds's direction, which shows the particular Advantage of using da to serve at vour Pleasure to estimate ds's curvature. For Vn into mass of a unit of chain Must equal the curvature into the strain.

> James and Katherine Maxwell, 1869

The chain undergoes a distorting convulsion, Produced first at A by the force of impulsion. In magnitude R, in direction tangential. Equating this R to the form exponential, Obtained for the tension when a is zero. It will measure the tug, such a tug as the "hero Plume-waving" experienced, tied to the chariot. But when dragged by the heels his grim head could not carry aught, So give a its due at the end of the chain, And the tension ought there to be zero again. From these two conditions we get three equations, Which serve to determine the proper relations Between the first impulse and each coefficient In the form for the tension, and this is sufficient To work out the problem, and then, if you choose, You may turn it and twist it the Dons to amuse.

James Clerk Maxwell